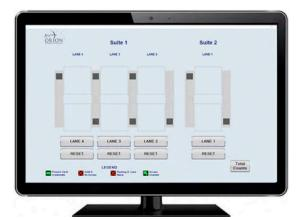


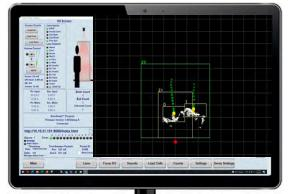


Infinity was developed to help our users better manage the complexities of the entrance control in ways that reflect the ever-changing challenge of ever-evolving security realities.

- Data / Metrics can be configured and monitored
- Remote Lane Control that can be reconfigured quickly
- Internal Diagnostic Tools for maximum up-time
- Sounds associated with alarms can be customized for superior alarm recognition
- Accurate people counts help keep people safe and secure
- Lifetime tech phone support



Infinity provides unmatched flexibility and capability across our entire suite of entrance solutions.




Command and control on a single pane of glass.
What do you need infinity to do?

Orion gives you total command of your entrance control investment to account for the long life of these products and the changes that can happen. Infinity makes all the difference in providing superior value to your spend.







DoorGuard OSDG

European Headquarters Global Pharma Warsaw, Poland



DoorGuard OSDG World Headquarters Global Pharma employee entrances/exits Sharon, MA








Optical Barrier Swing Glass-Thin Line OBSG-TL

Stainless steel pedestals with Corian Juniper colored tops over ADA mounting ramp/platforms

Dip-Tech Infused single color logo, Optical lane mounting platform, 72 inch Tempered glass barriers and in-fill partitions.

Global Manufacturing Visitor Entrance Covington, TN



Optical Barrier Swing Glass-ThinLine OBSG-TL

Stainless steel pedestals and tops with tall tempered glass swing barriers with low energy efficiency

Global Financial Dubai UAE



Optical Barrier Swing Glass- ThinLine-Compact OBSG-TL-C

High Gloss Black powder-coat paint over steel with Select Douglas Fir wood tops, functional LED lit Barrier and side chase lighting. Global Headquarters Wood Products Manufacturing Seattle, WA




Optical Barrier Swing Glass- Thinline-Compact OBSG-TL-C

Compact 36 inch legnth, low gloss white powder coat paint with elevator destination dispatch, embedded LCD screens, and tempered glass barriers all with low energy efficiency.

Multi-tennant High-rise elevator lobby

Cambridge, MA



Optical Barrier Swing Glass-Thinline- Compact OBSG-TL-C

36 inch length pedestals in black powder coat paint with integrated crawl over detection on the tops and tempered glass barriers with low energy efficiency.

Multi tenant high rise Atrium Café Brighton, MA






Optical Barrier Swing Glass-Thinline- Clearview with auxiliary swing gate. OBSG-TL-CV & OPSG

Brushed stainless steel with Night Sky Black Corian tops.Glass and Post infill partition with matching tempered glass barriers. Mounting over finished floor on ADA mounting ramp/platforms with integrated surface cable chase.

Government Office Montgomery, AL



Optical Barrier Swing Glass-Low Glass-Clear View OBSG-LG-CV


Rounded Corner Brushed #4 stainless steel cabinets and matching tops with corner mounted lane indicator and custom side glass rail.



Optical Barrier Swing Glass-High Glass-Clear View OBSG-HG-CV

Brushed #4 stainless steel with Deep Black Quartz tops over surface mounted ADA compliant mounting platform

Corporate office, Global Retail Issaquah, WA



Optical Barrier Swing Glass-Low Glass OBSG-LG


Architectural Brass (Muntz) to match historical legacy finishes with matching tops with integrated flush card readers, top corner mounted lane indicator and matching side rail filler glass and channels. High Profile Multi-tenant high rise New York, NY



Optical Barrier Swing Glass-Low Glass OBSG-LG

Brushed #4 stainless steel with Corian tops, extended rounded ends for visitor card drop system


Office Building Reston, VA



Optical Barrier Swing Glass-Low Glass OBSG-LG

Custom on-site finished blackened patena over stainless steel with squared edge cabinets and integrated destination dispatch


Corporate office Long Island, NY



Optical Barrier Swing Glass-Low Glass-Compact OBSG-LG-C

Corian top in Deep Nocturne tops over brushed Stainless Steel flat edge cabinets, corner lane status indicator.

Corporate office Canton, MA



Optical Barrier Swing Glass-High Glass OBSG-HG

Brushed #4 stainless steel cabinets with off white Corian tops and 48 inch high tempered glass with top mounted lane status indicators.

Office Building California



Optical Barrier Swing Glass-High Glass

OBSG-HG

Architectural Brass (Muntz) cabinets and tops with tempered glass panels - note ADA signage on wider lane.

Corporate headquarters Wilmington, DE



Optical Bi-Parting Full Glass OBFG

Brushed #4 stainless steel cabinets with white Corian tops and sliding tempered glass barriers

Telecommunications office Denver, CO



Optical Bi-Parting Full Glass-Extended OBFG-E

Brushed #4 Stainless steel with white Corian tops and tempered glass. Card access readers are recessed into tops of these custom designed cabinets and are a design standard for this Global 25 corporate spaces worldwide.

Corporate Standard Office Building Seattle, WA



Optical Drop Arm Barrier ODAB

Brushed #4 stainless steel cabinets and drop arms with Surface mounted card readers


College library Ft. Meyers, FL



Optical Swing Arm Barrier-Single Arm OSAB-SA

Bespoke custom designed polished Brass decorative frame detail featuring Painted gorilla glass panels custom brown with powder-coat arms to match the security desk and furniture.

Global Private Philanthropic Foundation New York, NY



Optical Swing Arm Barrier-Double Arm OSAB-DA

Brushed #4 stainless steel cabinets and matching double swing arms

University Brooklyn, NY



Optical Drop Arm Barrier ODAB

Brushed #4 stainless steel cabinet and drop arms with powder coat dark bronze tops. The fronts of the cabinets are custom LED lighted glass end panels to match the LED lit security desk panel.


Office Building New York, NY



Optical Drop Arm Barrier ODAB

Powder coat black on brushed #4 stainless steel with architectural brass tops with internal technology readers and front mounted LSI that support visitor management scanning QR code badges as well as special access for executive entry.


Office building Boston, MA



Optical Barrier Swing Glass-Low Glass-Clear View - Extended OBSG-LG-CV-E

Stainless steel rounded lanes with Black Corian tops and 48 inch width tempered glass barriers to accommodate wide hospital beds, thicker US Made Stainless Steel makes these ideal in this use case.

Medical Office Building Pittsburgh, PA



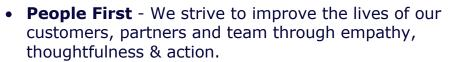
Full Height Turnstile and Gate MR-T670 MS100 automated pedestrian ADA gate

Black Powder-Coat Paint over Galvanized Steel, Full height turnstile and motorized automatic ADA Gate with integrated roofing system (with roof drainage downspouts)

High security manufacturing building Nashua, NH

Orion's Core Values







www.orioneci.com

- **Remove Friction** We identify friction in our communication and processes then collaborate to permanently remove it.
- Excellence is All Everyone at TEAM ORION has the responsibility and authority to provide better when better is possible.
- Effective Communication Creates Remarkable
 Experiences Taking ownership, we communicate to the right people at the right time utilizing the proper methods.

Create Remarkable Experiences, one Project at a time. Our responsiveness, and our Yankee can do attitude drive the technology we develop as we look for ways to meet your needs. As you can see from this LookBook, we do projects other leaders can't or won't do. Let us consult with you to create together a deliberately different experience that will bring you back again and again.

